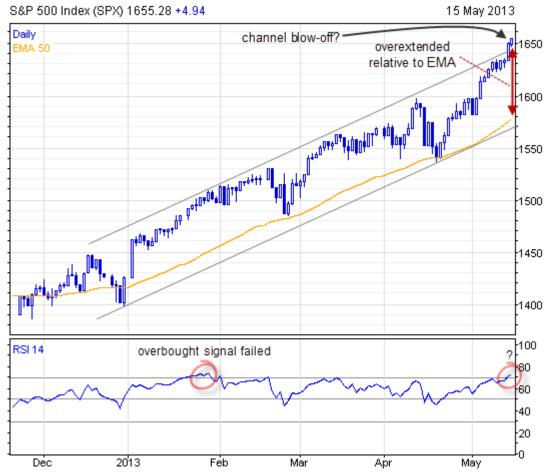




Near-term Market View

The rally continues, although our initial target for the **S&P 500** of 1678, as discussed in the May 8th report, is only a session or two away from being tested. Momentum, 14-day RSI, is entering overbought territory, of +70, but that in itself is not a sell signal, as the encroachment in late February proved. However, trading is becoming overextended relative to the 50-day exponential moving average. Furthermore, trading is breaking above the 2013 trend channel and that has the potential to be a bearish blow-off.

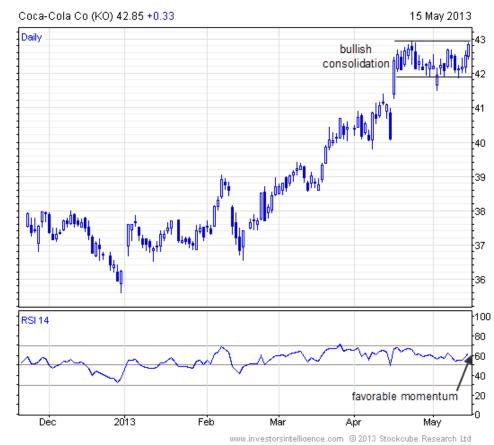
We are 165% invested and now need to begin laying out the sandbags. No further risk over the near-term. Ten stops are being raised to lock in gains. Today's long ideas are all defensives.



www.investorsintelligence.com @ 2013 Stockcube Research Ltd

Coca-Cola (KO) has consolidated for the past four weeks. That has enabled momentum, 14-day RSI, to ease back to neutral. The chart is now well positioned to push higher and break the all-time high from 1998 at \$44.46.

2.7% yield.

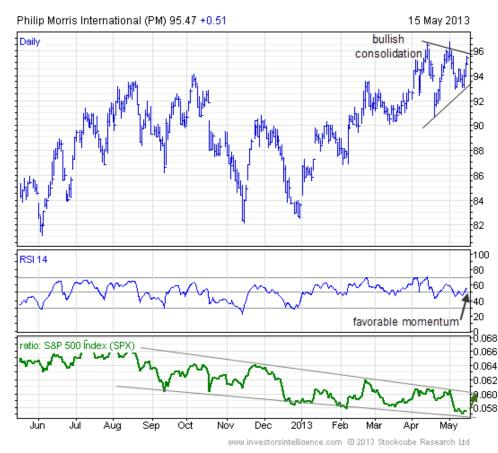


Buy Idea

Philip Morris International (PM) has developed a bullish consolidation at record highs. Momentum is favorable at neutral and that should allow for an imminent extension higher.

The relative chart is turning up from the bottom of a falling trend channel, implying outperformance for a few weeks at least.

3.6% yield.



Buy Idea

Sysco (SYY) is another defensive to be consolidating its uptrend in a short-term range. Momentum for the wholesale food supplier has a good field position and the relative chart is trading towards the bottom of its seven year range. Watch for a continuation north, the 2007 high is at \$35.90 and beyond that is \$41.26, the all-time high from 2004.

3.3% yield.



Buy Idea

Momentum for utility **Southern (SO)**, is just above oversold. The correction off the April high has pulled back to just above its 200-day EMA as well as lower support of a rising trend channel. Like the other defensives highlighted today, it is outperforming for the session, and that may suggest a defensive rotation is commencing.

4.4% yield.



Stop Adjustments

Stops being raised: Verizon (VZ) to \$51 American Tower (AMT) to \$81 Gamestop (GME) \$35.10 Blackrock (BLK) to \$267 Zions (ZION) to \$25.50 Hovnanian Enterprises (HOV) to \$5.80 and is now intraday Thompson Creek (TC) to \$3.10 Vulcan Materials (VMC) to \$52.40 and is now intraday Micron Technology (MU) to \$10.15 and is now intraday Whirlpool (WHR) to \$123.05 and is now intraday

Portfolio											
Date	Sector	Stock	Code	Туре	Open Price	Current Price	% P&L	Target	Stop	Alloc %	Comment
23 Jan 2013	Telecommunication Services	Verizon Communications Inc	VZ	Long	42.745	53.17	+24.39%	50	51	5	Stop type - ITD
30 Jan 2013	Europe	BP PLC	BP	Long	45.20	43.11	-4.62%	50	40	5	Stop type - EOD3
27 Feb 2013	Telecommunication Services	American Tower Corp	AMT	Long	77.68	83.73	+7.79%	79.98	81	5	Stop type - ITD
18 Mar 2013	Consumer Discretionary	GameStop Corp	GME	Long	25.57	38.64	+51.11%	32.82	35.10	5	Stop type - ITD
20 Mar 2013	Health Care	Mylan Inc	MYL	Long	30.84	30.1	-2.40%	34	28	5	Stop type - EOD3
20 Mar 2013	Information Technology	Symantec Corp	SYMC	Long	24.58	24.52	-0.24%	34.05	23.50	5	Stop type - EOD3
22 Mar 2013	Health Care	Amgen Inc	AMGN	Long	96.11	107.94	+12.31%	105	103.40	5	Stop type - ITD
1 Apr 2013	Health Care	Waters Corp	WAT	Long	93.71	97.75	+4.31%	100	88	5	Stop type - EOD3
3 Apr 2013	Consumer Staples	Philip Morris International	РМ	Long	94.59	95.47	+0.93%	100	90	5	Stop type - EOD3
3 Apr 2013	Consumer Staples	Wal-Mart Stores Inc	WMT	Long	75.82	78.78	+3.90%	77.60	76.35	5	Stop type - ITD
5 Apr 2013	Health Care	Tenet Healthcare Corp	тнс	Long	43.68	49.25	+12.75%	74.92	44.10	5	Stop type - ITD
10 Apr 2013	Medical Biomed Biotech	Sangamo BioSciences Inc	SGMO	Long	10.12	8.88	-12.25%	16	7.60	5	Stop type - EOD3
15 Apr 2013	Financials	Blackrock Inc	BLK	Long	257.038	284.45	+10.66%	290	267	5	Stop type - ITD
17 Apr 2013	Transport Airline	JetBlue Airways Corp	JBLU	Long	6.91	6.54	-5.35%	12	6.40	5	Stop type - EOD3
22 Apr 2013	Materials	DuPont de Nemours & Co	DD	Long	50.22	55.16	+9.84%	60	52.10	5	Stop type - ITD
24 Apr 2013	Financials	SunTrust Banks Inc	STI	Long	28.91	30.86	+6.75%	33.14	29.15	5	Stop type - ITD
24 Apr 2013	Financials	Zions Bancorp	ZION	Long	24.41	27.06	+10.86%	30.29	25.50	5	Stop type - ITD
26 Apr 2013	Information Technology	Intuit Inc	INTU	Long	58.655	59.11	+0.78%	70	56	5	Stop type - EOD3
26 Apr 2013	Consumer Discretionary	Amazon.com Inc	AMZN	Long	255.748	268.33	+4.92%	290	250	5	Stop type - EOD3
29 Apr 2013	Bldg Constr Prds Misc	PGT Inc	PGTI	Long	7.71	8.73	+13.23%	10	8.05	5	Stop type

											- ITD
29 Apr 2013	Bldg Resident Comml	Hovnanian Enterprises Inc	HOV	Long	5.62	6.12	+8.90%	8	5.80	5	Stop type - ITD
29 Apr 2013	Metal Ores	Thompson Creek Metals Co Inc	тс	Long	2.93	3.41	+16.38%	5	3.10	5	Stop type - ITD
1 May 2013	Health Care	Celgene Corp	CELG	Long	116.75	130.17	+11.49%	135	120.75	5	Stop type - ITD
1 May 2013	Health Care	Covidien Ltd	cov	Long	63.97	66.55	+4.03%	70	62	5	Stop type - EOD3
1 May 2013	Health Care	Perrigo Co	PRGO	Long	118.905	120.38	+1.24%	130	116	5	Stop type - EOD3
3 May 2013	Materials	Vulcan Materials Co	VMC	Long	52	54.73	+5.25%	58	52.40	5	Stop type - ITD
6 May 2013	Information Technology	Micron Technology Inc	MU	Long	9.82	10.65	+8.45%	11.95	10.15	5	Stop type - ITD
6 May 2013	Industrials	Joy Global Inc	JOY	Long	58.655	56.74	-3.26%	69.19	54.40	5	Stop type - EOD3
8 May 2013	Retail Apparel/Shoes/Acc	Guess? Inc	GES	Long	28.73	29.64	+3.17%	35	27	5	Stop type - EOD3
8 May 2013	Consumer Discretionary	Whirlpool Corp	WHR	Long	122.93	129	+4.94%	140	123.05	5	Stop type - ITD
8 May 2013	Energy	Noble Energy Inc	NBL	Long	116.78	117.61	+0.71%	130	110	5	Stop type - EOD3
10 May 2013	Whisle Auto Parts	Copart Inc	CPRT	Long	36.02	36.91	+2.47%	40	34.50	5	Stop type - EOD3
14 May 2013	Medical Products	Cyberonics Inc	СҮВХ	Long	47.50	48.04	+1.14%	60	42.51	5	Stop type - EOD3

Guide to Stops

(Previous session's closing prices)

ITD - executed when the stop is touched intraday. Should the stock gap through an intraday level at the open then the trade will be closed out at the opening price. **EOD** - activated following an end of day close beneath the stop level. Trade then closed out on the following session. Our trade will be closed out at the day's midrange (to reflect a fair/average exit price).

EOD3 - activated following three consecutive end-of-day closes beneath the stop level. Trade then closed out on the fourth day. Our trade is closed out at the day's mid-range.

Adjusted stops are effective from the time of publication.

Tarquin Coe, Technical Analyst. Let us know your feedback at analysis@investorsintelligence.com

Recommend a friend! Tell your friends to mention your name when subscribing to Investors Intelligence, and get a months free access to a service of your choice! For more information, email **sbarnes@investorsintelligence.com**.

Unauthorized forwarding, copying or reproduction of this report will be treated as a breach of copyright. To subscribe, visit the website or contact Investors Intelligence on +1 914 632 0422.

This report has been produced and compiled by Investors Intelligence, a division of Chartcraft Inc, and is provided for information purposes only. Under no circumstances is it to be used or considered as an offer to sell, or a solicitation of any offer to buy. While all reasonable care has been taken to ensure that the information contained herein is not untrue or misleading at the time of publication, we make no representation as to its accuracy or completeness and it should not be relied upon as such. From time to time Chartcraft and any of its officers or employees may, to the extent permitted by law, have a position or otherwise be interested in any transactions, in any investments (including derivatives) directly or indirectly the subject of this report. Also Chartcraft may from time to time perform other services (including acting as adviser or manager) for any company mentioned in this report. The value of securities can go down as well as up, and you may not get back the full amount you originally invested. Derivatives in particular are high risk, high reward investment instruments and an investor may lose some or all of his/her original investment. If you make an investment in securities that are denominated in a currency other than that of US dollars you are warned that changes in rates of foreign exchange may have an adverse effect on the value, price or income of the investment. The investments referred to herein may not be suitable investments for all persons accessing these pages. You should carefully consider whether all or any of these are suitable investments for you and if in any doubt consult an independent adviser. This report is prepared solely for the information of clients of Chartcraft who are expected to make their own investment decisions without reliance on this report. Neither Chartcraft nor any officer of Chartcraft accepts any liability whatsoever for any direct and consequential loss arising from use of this report or its contents. This report may not be reproduced, distributed or